

# SPECIFICATIONS MODEL BBR-700-FL

DISTRIBUTING, L.L.C.

### **COOKING CAPACITIES FOR THE BBR-700**

 Pork Butt (7 lb.)
 100 pieces
 700 lb. total

 St. Louis Ribs (2.75lb.)
 135 pieces
 371 lb. total

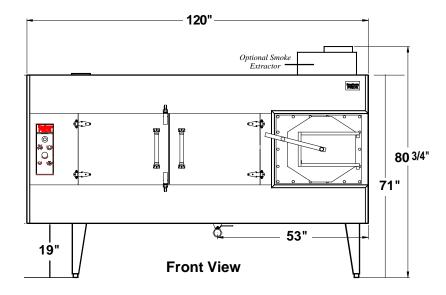
 Chicken (3lb.)
 156 pieces
 468 lb. total

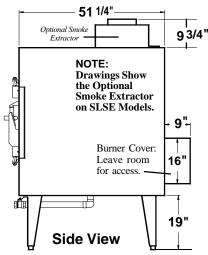
 Brisket (12 lb.)
 50 pieces
 600 lb. total

 Spare Ribs (3.5lb.)
 90 pieces
 315 lb. total



Photo Shows the Optional Smoke Extractor on SLSE Models.





**Electrical Requirements:** 120 volts AC, 60 hertz, 1 phase, 15 amp wiring required.

Gas Requirements: 125,000 btu, 1/2 NPT

**Construction:** Inner Liner: 14 gauge H.R. Steel or 14 gauge Stainless Steel. Exterior:

22-gauge Polished Stainless Steel **Firebox:** 20" diameter 1/4" H.R. steel

pipe with 1/4" H.R. firebox door.

Capacity: 3-4 logs 4-6" dia. 12-16" long.

Dimensions: 803/4" tall, 120" wide,

Uses wood logs or charcoal..

# NOTE: Dimensions Show position of the 10" flue on the optional smoke extractor on the -SLSE Model.

**Top View** 

C(UL)US LISTED (NSF.)

# 4" 60 1/4" deep (including covers) w/19" legs **Shell Dimensions:** 52" tall, 51 1/4" wide, 120" long.

**BBR-700-SL** 

Food Racks: Rotisserie with five (5) hanger racks, each with three (3) 12"x 60" food racks (15 Total). 75 Sq.Ft. of Cooking Surface. 3 1/2" Spacing between food racks.

**Air Circulation:** One Convection Fan. **Temperature Range:** 100-325 degrees F. **Burner:** Electronic Pilot Gas Burner

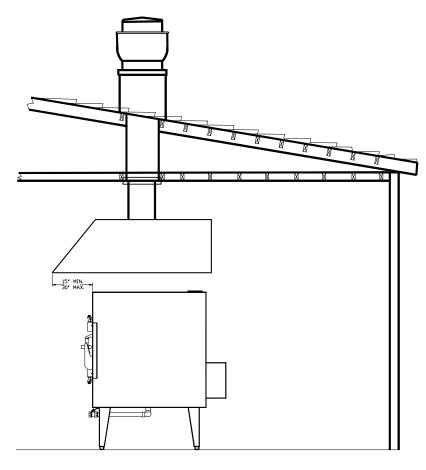
(Specify Natural or L.P. gas.) **Approvals:** UL, ULC, NSF

**Venting:** See back page for venting instructions.



## **BBR-700-FL VENTING INSTALLATION**





The oven's minimum clearances from combustible materials are 18" on left side, 24" on right, 18" on top, 48" from front, and 2" on back. Minimum clearances 18" to chimney connector and to smoke extractor chimney connector. Floor may be constructed of a combustible material. (Note: minimum clearance dimensions are from the oven cabinet, not from component cover.) (If provision is made for access to service, minimum clearance can be reduced to 2" on left side.) May be installed through wall with zero clearance with BBR kit No. 2099.

ANY VENTILATION SYSTEM MUST BE INSTALLED IN ACCORDANCE WITH LOCAL CODES. CONSULT WITH LOCAL OFFICIALS AND A COMMERCIAL KITCHEN VENTILATION CONTRACTOR PRIOR TO INSTALLATION.



Southern Pride Distributing, L.L.C. 2102 East Main Street - Marion, Illinois 62959

Fax: 618-993-5960 www.southern-pride.com sales@sopride.com service@sopride.com parts@sopride.com Sales: 800-851-8180 Service: 800-437-2679 Service Fax: 618-993-0378

Phone: 618-997-9348